DKM-409

NETWORK ANALYSER WITH HARMONIC MEASUREMENT AND SCOPEMETER



INTRODUCTION

The DKM-409 is a precision instrument designed for displaying various AC parameters in 3-phase distribution panels.

Thanks to its isolated RS-485 Modbus RTU communication port, the device is free from ground potential difference issues and measured parameters are safely transferred to factory and building automation systems.

The power supply of the unit is isolated, thus the same device can be used in both 230/400V and 120/208V systems.

The graphic screen allows display of waveforms and harmonic analysis graphs.

Various display screens can be scrolled automatically. The user configurable screen where any measured parameter set can be displayed, transforms the unit to a custom designed measurement panel.

The unit fits into a standard 92x92mm panel opening.

MEASUREMENTS

Phase to phase voltages: U12-U23-U31 Phase to neutral voltages: V1-V2-V3

Phase active power: P1-P2-P3

Phase reactive power: Q1-Q2-Q3 Phase apparent power: S1-S2-S3 Phase power factor: cos1-cos2-cos3

Total active power: ∑P
Total reactive power: ∑Q
Total apparent power: ∑S
Total power factor: ∑cos

Active power counters: Pc1-Pc2
Reactive power counters: Qc1-Qc2
User counters: USR1-USR2-USR3-USR4
2...31 Harmonics of any voltage or current

FEATURES

True RMS measurements
Harmonic distortion display (31 harmonics)
Oscilloscope, waveform display
Max demand display
User configurable display screen
Fully isolated RS-485 serial port
MODBUS-RTU communication
2 configurable relay outputs
Energy pulse output capability
Optically isolated, configurable digital inputs
Switched dual active-reactive power counters
Independent mains/generator energy metering
Configurable user counters
Voltage transformer ratio for MV applications
Password protected front panel programming

High visibility, 128x64 pixels graphic LCD Reduced panel depth Wide operating temperature range Sealed front panel (IP54) Plug-in connection system

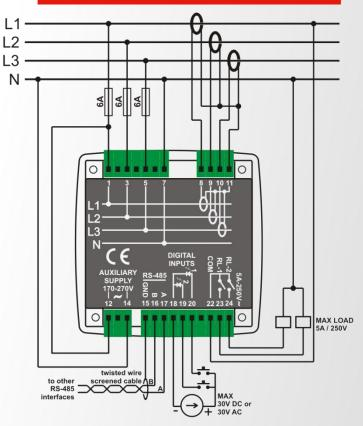




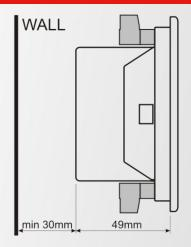




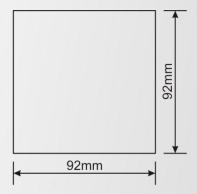
CONNECTION DIAGRAM



MOUNTING TOLERANCES



PANEL CUTOUT DIMENSIONS



TECHNICAL SPECIFICATIONS

Power Supply Input:

170 - 275 VAC,

50 - 60Hz nominal (± 10%)

Different supply voltages available.

Measurement Input Range:

Voltage: 10 - 300 V AC (L-N)

20 - 520 V AC (L-L)

Current: 0.2 - 5.5 A AC

Frequency: 30 - 100 Hz

Accuracy:

Voltage: 0.5%+1digit
Current: 0.5%+1 digit
Frequency: 0.5%+1 digit
Power(kW,kVAr): 1.0%+2digit
Power factor: 2.0%+2digit

Measurement Range:

CT range: 5/5A to 5000/5A VT range: 1.0/1 to 5000.0/1 kW range: 1.0 kW to 50.0 MW

Power Consumption: < 4 VA

Voltage burden: < 0.1VA per phase Current burden: < 1VA per phase Relay Outputs: 5A @ 250V AC

Digital Inputs:

Active level: 5 to 30V-DC or AC

Min pulse: 250ms.

Isolation: 1000V AC, 1 minute

Serial Port:

Signal level: RS-485
Protocol: Modbus RTU
Data Rate: 9600 bauds

Isolation: 500V AC, 1 minute

Operating Temperature:

-20°C to +70°C (-4 to +158 °F).

Maximum humidity: 95% non-condensing. Degree of Protection: IP 54 (Front Panel)

IP 30 (Back panel)

Enclosure: Non-flammable, ROHS compliant Installation: Flush mounting with rear brackets Dimensions: 102x102x53mm (WxHxD)

Panel Cutout: 92x92mm **Weight:** 350 gr

 EU Directives:
 Norms of reference:

 2006/95/EC (LVD)
 EN 61010 (safety)

 2004/108/EC (EMC)
 EN 61326 (EMC)

PACKAGING INFORMATION

Pieces per Package: 12 pieces

Package Size: 280 x 170 x 215mm

Package Weight: 4.4 kg

